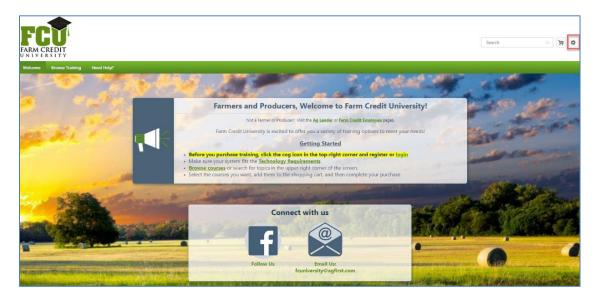
Registering for FCU Ag Biz Basics

Here's how to set up a Farm Credit University profile and add the Ag Biz Basics training to your shopping cart.

 Click this link to <u>Register on FCU</u> and create your profile https://agfirst.csod.com/default.aspx?c=agf_prod



2. Click on the cog in the top right corner and select Register





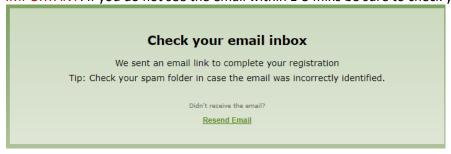
3. Complete the form and enter a new password. Click **Submit**.





Registering for FCU Ag Biz Basics

4. Check your email inbox. You will receive an email to verify your email address. *IMPORTANT*: If you do not see the email within 1-5 mins be sure to check your Spam/Junk folder.



5. Click on the link, and then login using your email address and password.





6. Click on **Ag Biz Basics** in the Featured Courses box, or "Browse for Training" to find the course.



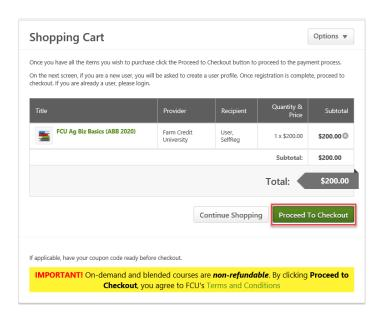
7. Add the course to your cart.



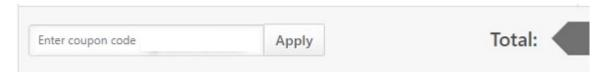
8. Proceed to Checkout



Registering for FCU Ag Biz Basics



9. Type your coupon code into the box, please use code: Jumpstart2025



- 10. Click "Place Order." You will receive your receipt by email as well as a Welcome email for the class.
- 11. Launch your training from the My Training box on the left side of the window.

Password Reset Instructions

Use the link in the previous email thread you received from Farm Credit University. If you receive an 'Invalid Token' error:

- 1. Use the Forgot Password button on this page
- 2. Locate the latest Reset Password email (check Spam/Junk folder)
- 3. Use the link within the latest Reset Password email to change your password

